

Features

- Lead free as standard
- RoHS compliant*
- Protects 1 or 2 lines
- Unidirectional & bidirectional configurations
- ESD protection > 40 KV

Applications

- RS-232, RS-422 & RS-423 data lines
- Portable electronics
- Wireless bus protection
- Control & monitoring systems

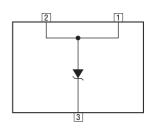
CDSOT23-T03~T36C - TVS Diode Array Series

General Information

The markets of portable communications, computing and video equipment are challenging the semiconductor industry to develop increasingly smaller electronic components.

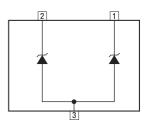
Bourns offers Transient Voltage Suppressor Array diodes for surge and ESD protection applications, in compact chip package SOT23 size format. The Transient Voltage Supressor Array series offers a choice of voltage types ranging from 3 V to 36 V. Bourns® Chip Diodes conform to JEDEC standards, are easy to handle on standard pick and place equipment and their flat configuration minimizes roll away.

The Bourns device will meet IEC 61000-4-2 (ESD), IEC 61000-4-4 (EFT) and IEC 61000-4-5 (Surge) requirements.



Thermal Characteristics (@ TA = 25 °C Unless Otherwise Noted)

Parameter	Symbol	Value	Unit
Operating Temperature	TJ	-55 to +150	°C
Storage Temperature	Тѕтс	-55 to +150	°C



Electrical Characteristics (@ T_A = 25 °C Unless Otherwise Noted)

	CDSOT23-												Unit			
Parameter	Symbol	Uni-	Bi-	Uni-	Bi-	Unit										
		T03	T03C	T05	T05C	T08	T08C	T12	T12C	T15	T15C	T24	T24C	T36	T36C	
Breakdown Voltage @ 1 mA	V _{BR}	4.0		6.0		8.5		13.3		16.7		26.7		40.0		V
Working Peak Voltage	VwM	3	3.3		5.0		8.0		12.0		15.0		24.0		36.0	
Maximum Clamping Voltage V _C @ Ip¹	VF	7	7.0		9.8		13.4		19.0		24.0		43.0		51.0	
Maximum Clamping Voltage @ 8/20 µs V _C @ Ipp¹	VF	10.9 V @ 43 A		13.5 V @ 42 A		16.9 V @ 34 A		25.9 V @ 27 A		30.0 V @ 17 A		49.0 V @ 12 A		76.8 V @ 9 A		V
Maximum Leakage Current @ V _{WM}	Iσ	125		20		10		2		1		1			1	μΑ
Maximum Cap Undirectional @ 0 V, 1 MHz	C _j (SD)	500		350		250		150		100		88		80		pF
Maximum Cap Bidirectional @ 0 V, 1 MHz	C _j (SD)	3	300		210		150		90		60		63		80	pF
Peak Pulse Power (tp = 8/20 μs) ²	P _{PP}	500					W									
Forward Voltage @ 100 mA, 300 µs – Square Wave ³	VF				1.5										V	

Notes:

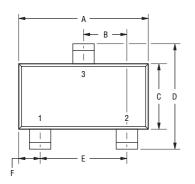
- 1. See Pulse Wave Form.
- See Peak Pulse Power vs. Pulse Time.
- 3. Only applies to unidirectional devices.
- 4. Part numbers with a "C" suffix are bidirectional devices, i.e., CDSOT23-T03C.

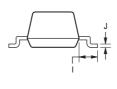
CDSOT23-T03~T36C - TVS Diode Array Series

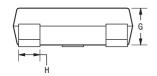
BOURNS®

Product Dimensions

This is a molded JEDEC SOT-23 package with lead free 100 % Sn plating on the lead frame. It weighs approximately 0.6 g and has a flammability rating of UL 94V-0.



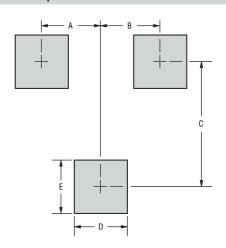




 $\mathsf{DIMENSIONS} = \frac{\mathsf{MILLIMETERS}}{(\mathsf{INCHES})}$


Dimensions					
А	2.80 - 3.04 (0.1102 - 0.1197)				
В	0.89 - 1.02 (0.0350 - 0.0401)				
С	1.20 - 1.40 (0.0472 - 0.0551)				
D	2.10 - 2.50 (0.0830 - 0.0984)				
E	1.78 - 2.04 (0.0701 - 0.0807)				
F	<u>0.45 - 0.60</u> (0.0177 - 0.0236)				
G	1.78 - 2.04 (0.0701 - 0.0807)				
Н	0.34 - 0.50 (0.0150 - 0.0200)				
I	<u>0.45 - 0.60</u> (0.0180 - 0.0236)				
J	0.085 - 0.177 (0.0034 - 0.0070)				

Recommended Footprint



 $DIMENSIONS = \frac{MILLIMETERS}{(INCHES)}$

Dimensions						
А	<u>0.95</u> (0.037)					
В	0.95 (0.037)					
С	2.00 (0.079)					
D	<u>0.85</u> (0.033)					
E	<u>0.85</u> (0.033)					

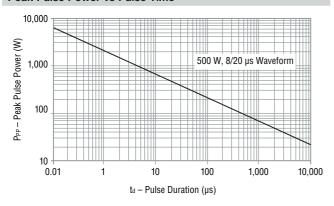


CDSOT23-T03~T36C - TVS Diode Array Series

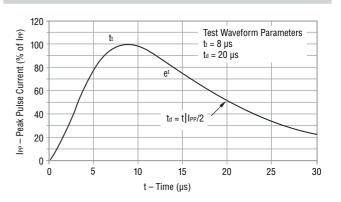
BOURNS®

Performance Graphs

Peak Pulse Power vs Pulse Time



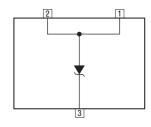
Pulse Wave Form



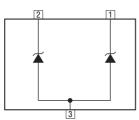
Block Diagram

The device block diagrams below include the pin names and basic electrical connections associated with each channel.

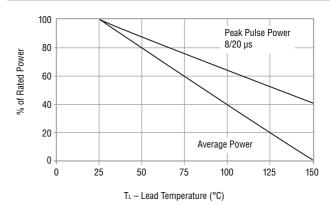
Unidirectional



Bidirectional



Power Derating Curve

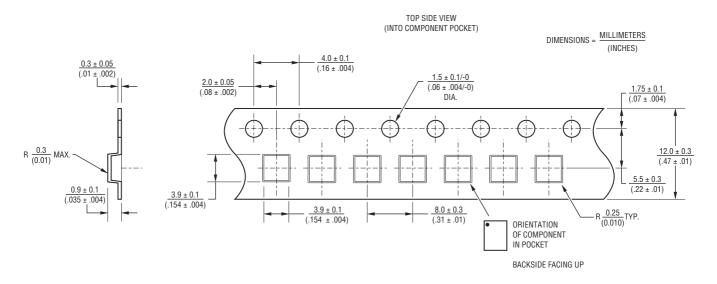


CDSOT23-T03~T36C - TVS Diode Array Series

BOURNS®

Packaging

The surface mount product is packaged in a 12 mm x 8 mm Tape and Reel format per EIA-481 standard.





Reliable Electronic Solutions

Asia-Pacific:

Tel: +886-2 2562-4117 • Fax: +886-2 2562-4116

Europe:

Tel: +41-41 768 5555 • Fax: +41-41 768 5510

The Americas:

Tel: +1-951 781-5500 • Fax: +1-951 781-5700

www.bourns.com